# Differentiating Smartphone Users by App Usage

P. Welke, I. Andone, K. Błaszkiewicz, A. Markowetz

UbiComp '16



# Introduction

- Most likely, you don't want to be spied upon, right?
  - you can disable lots of things on your phone
  - you can add a firewall
  - you can spoof your hardware identifiers



# Introduction

- Most likely, you don't want to be spied upon, right?
  - you can disable lots of things on your phone
  - you can add a firewall
  - you can spoof your hardware identifiers
- But would you be willing to change your behavior?



## How can we Measure Differences in Behavior?

- You use a certain set of apps, lets call that your *app* signature
  - can be leaked by apps on your phone
  - can be inferred from network traffic



# How can we Measure Differences in Behavior?

- You use a certain set of apps, lets call that your *app* signature
  - can be leaked by apps on your phone
  - can be inferred from network traffic
- Let's call you *anonymous*, if there is another user with the same app signature as you



# How can we Measure Differences in Behavior?

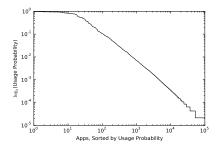
- You use a certain set of apps, lets call that your *app* signature
  - can be leaked by apps on your phone
  - can be inferred from network traffic
- Let's call you *anonymous*, if there is another user with the same app signature as you
- We will also look at the Hamming distance between two app signatures
  - Measures the number of apps that are used on exactly one of the two phones
  - If there is a large distance between two signatures, then the behavior of the users is different



#### App Popularity on Android

Differentiating Smartphone Users by App Usage

 There are *lots* of apps. Most are extremely unpopular.



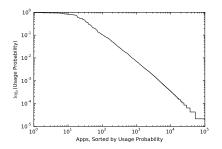


Pascal Welke - UbiComp '16

#### App Popularity on Android

Differentiating Smartphone Users by App Usage

 There are *lots* of apps. Most are extremely unpopular.



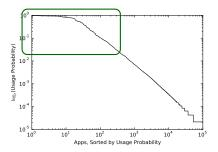
 You most likely use at least one unpopular app.



## App Popularity on Android

Differentiating Smartphone Users by App Usage

 There are *lots* of apps. Most are extremely unpopular.



- You most likely use at least one unpopular app.
- Ok, maybe you can cope with using only more popular apps, *let's* say the top 500...



Pascal Welke - UbiComp '16

Differentiating Smartphone Users by App Usage

 app usage data of 46726 users



- app usage data of 46726 users
- observation periods from 1 to 216 days



- app usage data of 46726 users
- observation periods from 1 to 216 days
- average observation period 49 days



- app usage data of 46726 users
- observation periods from 1 to 216 days
- average observation period 49 days
- part of a larger dataset (www.menthal.org)



- app usage data of 46726 users
- observation periods from 1 to 216 days
- average observation period 49 days
- part of a larger dataset (www.menthal.org)

age	# users
$0 \le x < 12$	292
$12 \le x < 17$	10283
17 ≤ <i>x</i> < 21	10970
21 ≤ <i>x</i> < 25	7398
25 ≤ <i>x</i> < 30	6560
30 ≤ <i>x</i> < 35	4105
35 ≤ <i>x</i> < 40	2531
$40 \le x < 50$	3244
50 ≤ <i>x</i> < 70	1300
$70 \le x < 100$	43



Differentiating Smartphone Users by App Usage

How many users are anonymous?



- How many users are anonymous?
  - Only 153 out of 46726



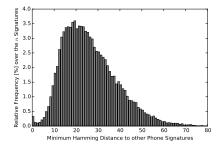
- How many users are anonymous?
  - Only 153 out of 46726
  - This leaves 99.67% with a unique app signature



- How many users are anonymous?
  - Only 153 out of 46726
  - This leaves 99.67% with a unique app signature
- How unique are these signatures?



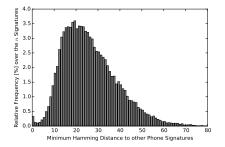
- How many users are anonymous?
  - Only 153 out of 46726
  - This leaves 99.67% with a unique app signature
- How unique are these signatures?





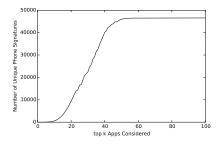
Differentiating Smartphone Users by App Usage

- How many users are anonymous?
  - Only 153 out of 46726
  - This leaves 99.67% with a unique app signature
- How unique are these signatures?




• The average minimum Hamming distance between signatures is 25.93







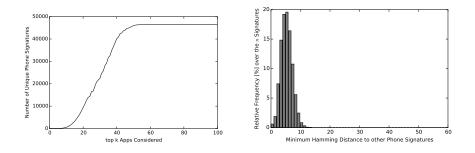
Differentiating Smartphone Users by App Usage



 ⇒ Almost each user has a unique signature among the 60 most frequently used apps!



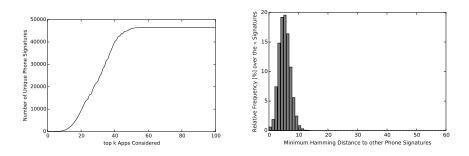
#### Differentiating Smartphone Users by App Usage



 ⇒ Almost each user has a unique signature among the 60 most frequently used apps!



#### Differentiating Smartphone Users by App Usage



 ⇒ Almost each user has a unique signature among the 60 most frequently used apps! • The average minimum Hamming distance drops to 4.9

7/9



- It is almost impossible to hide in the mass
  - You need to start or discontinue the use of 26 apps on average to have the signature of your neighbor (even among the 500 most popular apps)



- It is almost impossible to hide in the mass
  - You need to start or discontinue the use of 26 apps on average to have the signature of your neighbor (even among the 500 most popular apps)
- There is no "average" smartphone user



- It is almost impossible to hide in the mass
  - You need to start or discontinue the use of 26 apps on average to have the signature of your neighbor (even among the 500 most popular apps)
- There is no "average" smartphone user
- You are probably uniquely identifiable (*needs more work to be certain*)



- It is almost impossible to hide in the mass
  - You need to start or discontinue the use of 26 apps on average to have the signature of your neighbor (even among the 500 most popular apps)
- There is no "average" smartphone user
- You are probably uniquely identifiable (*needs more work to be certain*)
  - by apps on your phone
  - by listening to your network traffic



- It is almost impossible to hide in the mass
  - You need to start or discontinue the use of 26 apps on average to have the signature of your neighbor (even among the 500 most popular apps)
- There is no "average" smartphone user
- You are probably uniquely identifiable (*needs more work to be certain*)
  - by apps on your phone
  - by listening to your network traffic
  - ...even if you change your number or spoof your MAC or IMEI
  - as long as you do not change your behavior dramatically



- Do our results generalize to installed apps?
  - List of installed apps is easily obtainable for any app



- Do our results generalize to installed apps?
  - List of installed apps is easily obtainable for any app
- Can we identify users when we see them again?
  - The set of used apps might change over time



- Do our results generalize to installed apps?
  - List of installed apps is easily obtainable for any app
- Can we identify users when we see them again?
  - The set of used apps might change over time
- How long do we need to observe the behavior for this to work?
  - a few hours?
  - a day?
  - a week?



- Do our results generalize to installed apps?
  - List of installed apps is easily obtainable for any app
- Can we identify users when we see them again?
  - The set of used apps might change over time
- How long do we need to observe the behavior for this to work?
  - a few hours?
  - a day?
  - a week?
- Does all of this hold for iPhones, as well?



Pascal Welke - UbiComp '16